







Mix Match Colors

Our experts will work with you to find the right color for your groomsmen. Tuxedo Avenue can match any dress designer's color so you can be confident that your wedding party will match to perfection.

We also encourage you to be as creative as you wish. Our flexibility and expertise allows us to find the right amount of color from the pocket squares to the ties and vests.









Your wedding is more than a special day or celebration. It marks the beginning of a new chapter in your life. One built around love and commitment.

That is why we are dedicated to providing your groom with the style, color and fit that will have him looking and feeling like the hero he is.







Once upon a time, grooms were bound by strict etiquette when it came to their formal wear; cutaways in the daytime, black or white at night. While there is something to be said for tradition, we don't believe you should feel bound by such rules as you decide on your wedding formal wear. In fact, we want to empower you to follow your heart and select the style that speaks to your personality as a couple.

Regardless of the style you select, we are excited and honored to work with you to make your dream wedding a reality.











































ALLURE MEN
BY JEAN YVES

BLACK DARCY

Coat: 10303

Pant: 10329P

Coat Swatch: #2

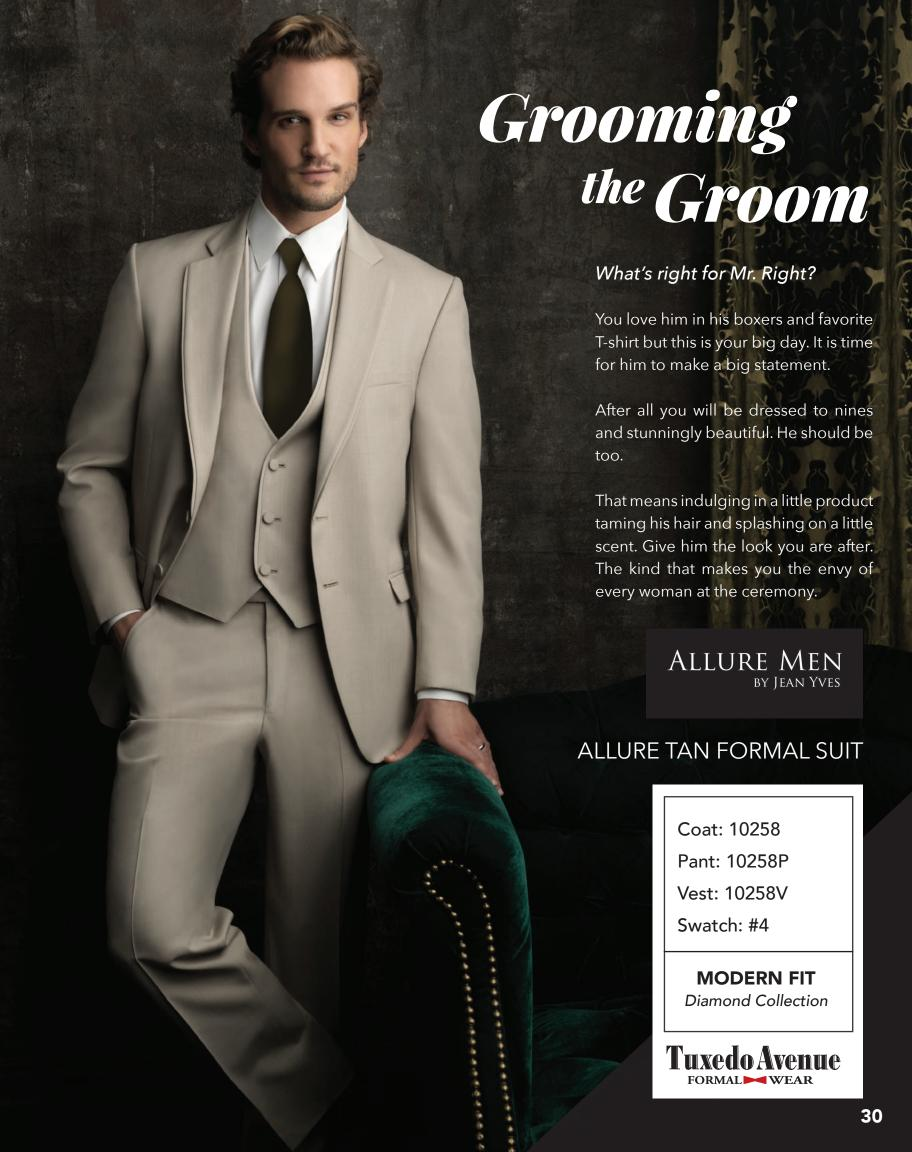
Pant Swatch: #15

MODERN FIT

Diamond Collection





















ALLURE MEN
BY JEAN YVES

CEMENT BARTLETT SUIT

Coat: 10329

Pant: 10329P

Vest: 10329V (NOT SHOWN)

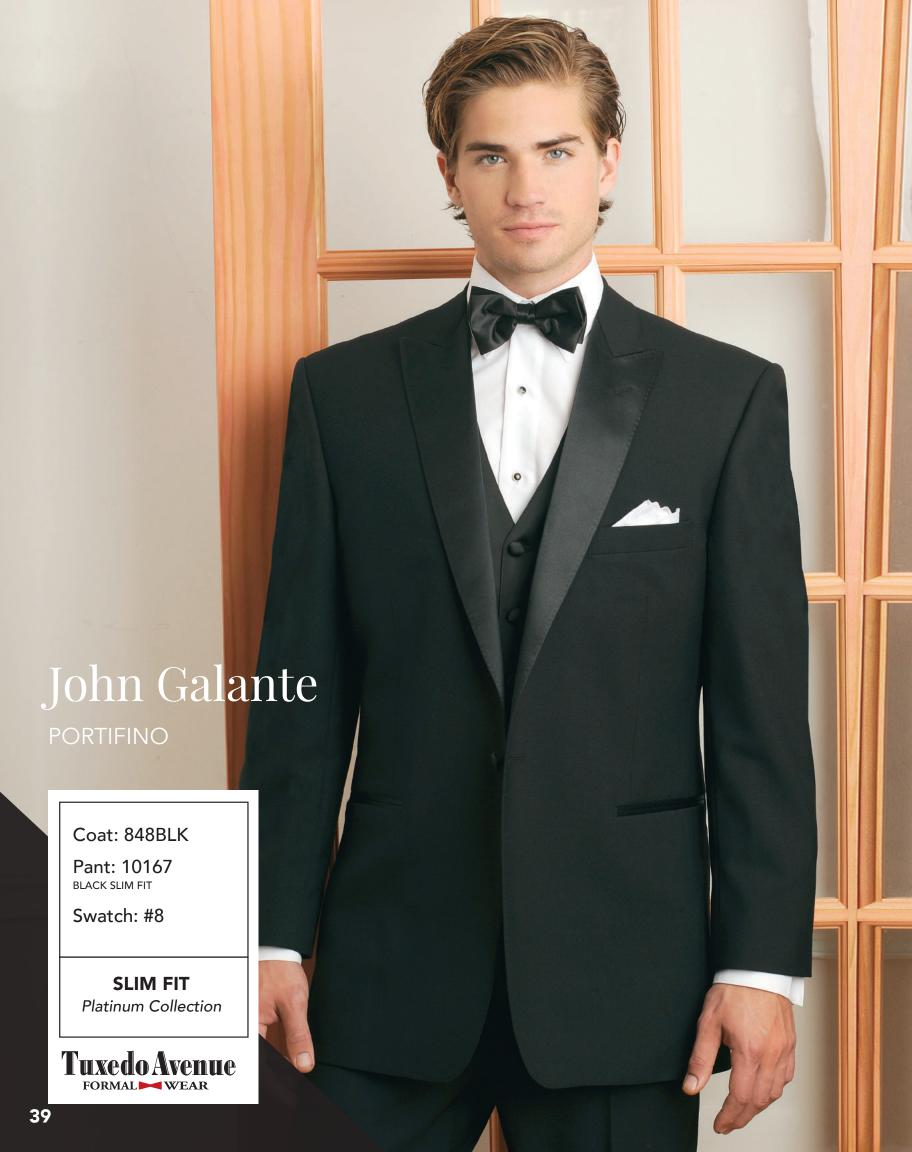
Swatch: #15


MODERN FIT

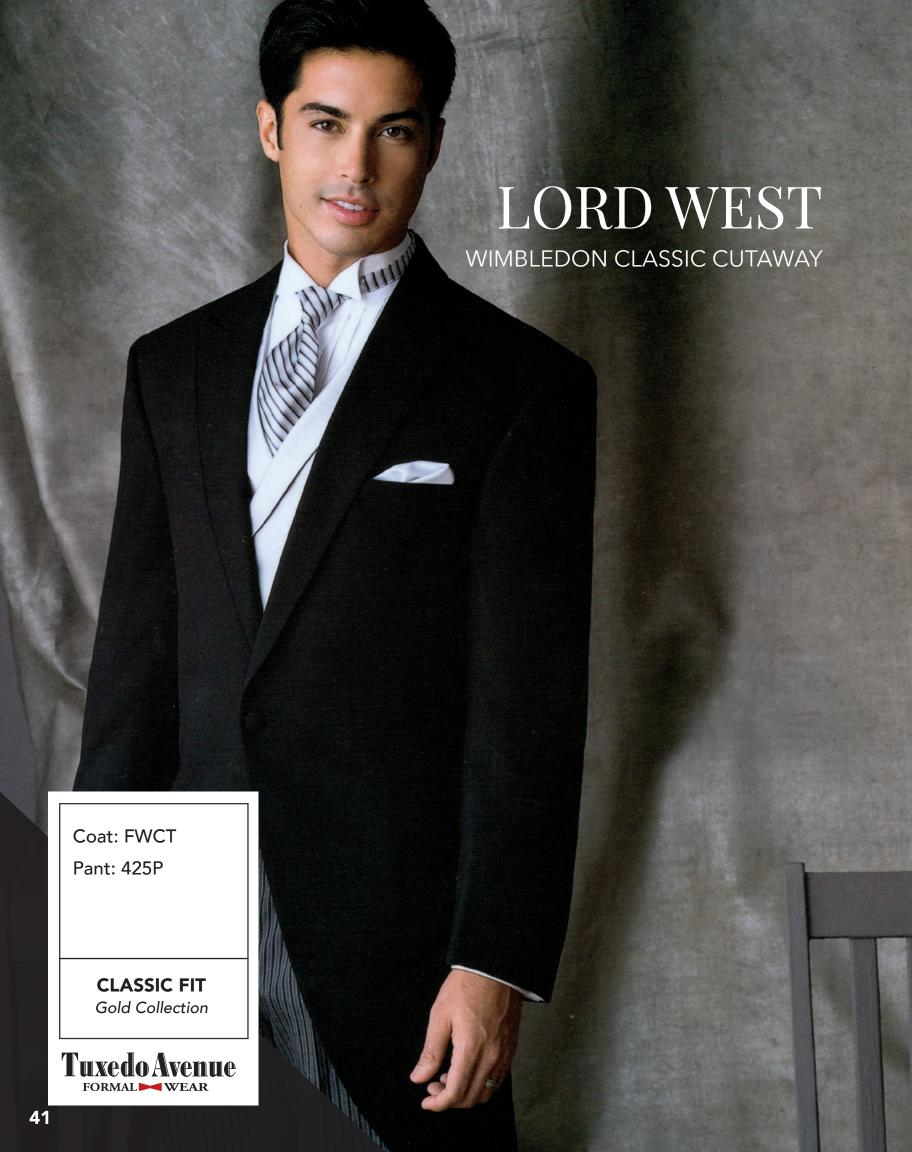
Diamond Collection



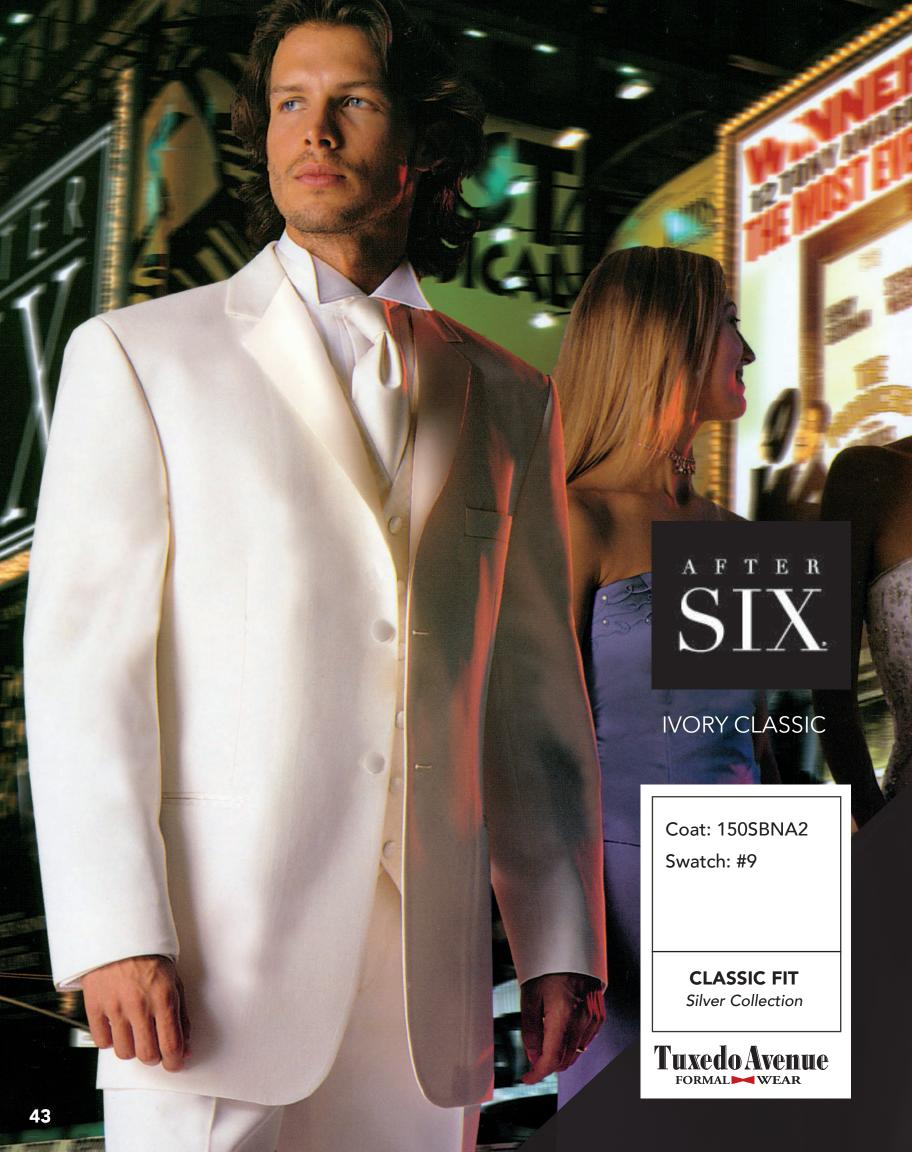






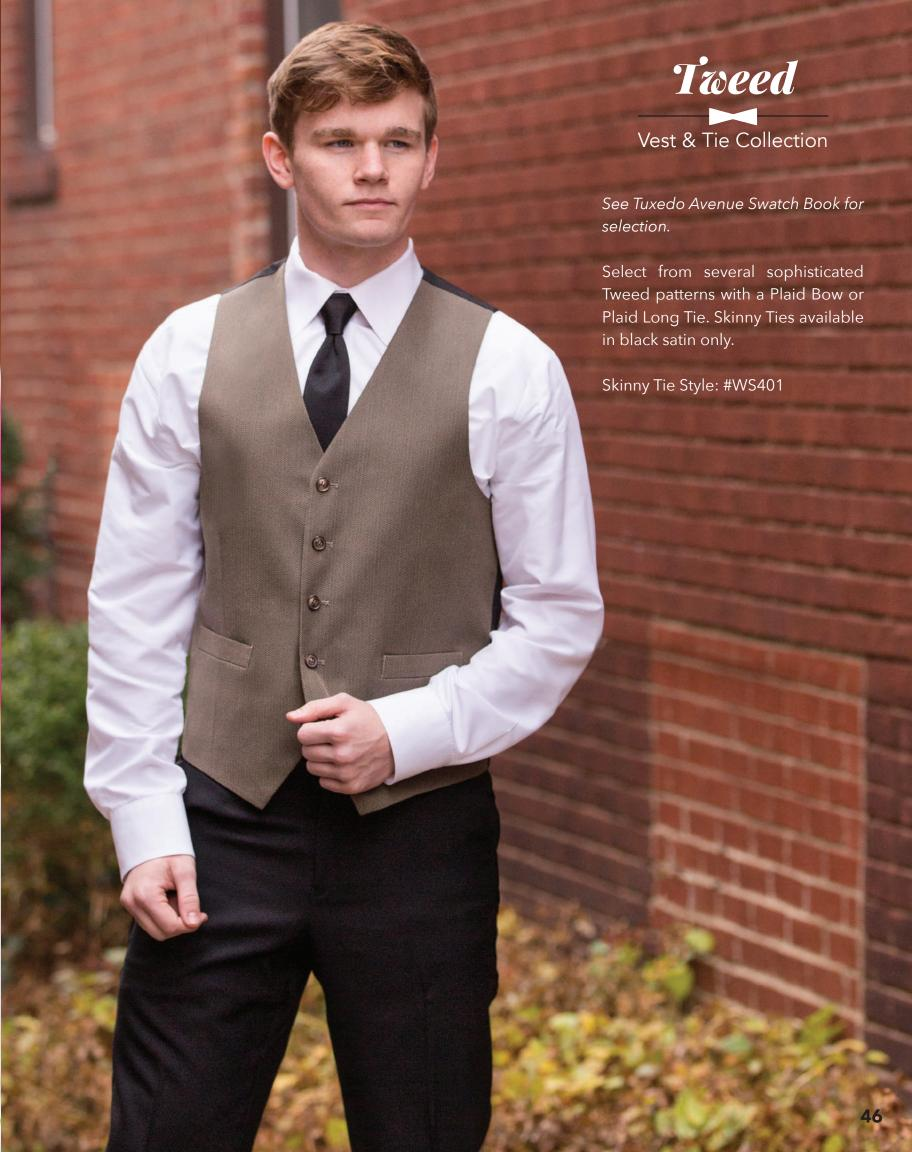

































The Perfect Fit

Our fitted shirts feature a 3-part "Tru-Fit" design.

- 1. We taper from chest to waist.
- 2. We taper from shoulder to elbow.
- 3. We taper from elbow to wrist.





Colors By Formal Shirts

In an expanded color palette.

PINK | BLUE | LILAC

Fitted shirts with the Perfect Spread Collar and the New Fashion Cuff. Made of 100% Luxe Microfiber.

To Order: PINK - M29 BLUE - M30

LILAC - M31

The New Fashion Cuff






Laydown Collar - Plain Front AVAILABLE IN: White, Ivory, Black ORDER #: M20 (white), M21 (ivory), M22 (black)



FITTED PLEATED MICROFIBER

Laydown Collar - 1/4" Pleated Front AVAILABLE IN: White, Ivory ORDER #: M23 (white), M24 (ivory)



PLEATED MICROFIBER

Wing Collar - 1/4" Pleated Front AVAILABLE IN: White, Ivory ORDER #: M11 (white), M18 (ivory)




PLAIN FRONT MICROFIBER

Wing Collar - Plain Front AVAILABLE IN: White, Ivory ORDER #: M25 (white), M26 (ivory)



Wing Collar - 1/4" Pleated Front AVAILABLE IN: White, Ivory ORDER #: WWP (white), IWP (ivory)



BASIC PLEATED LAYDOWN

Laydown Collar - 1/4" Pleated Front AVAILABLE IN: White ORDER #: WLP (white)



SWISS PLEATED MICROFIBER

Spread Collar - Swiss Pleated Front AVAILABLE IN: White, Ivory ORDER #: M27 (white), M28 (ivory)



Laydown Collar - 1/4" Pleated Front AVAILABLE IN: White, Ivory ORDER #: M10 (white), M19 (ivory)





















Tuxedo Trousers

PLAIN FRONT TROUSER WITH BEADED SIDE TRIM


Available In: Black, White and Ivory

To Order: BLACK - 10019

WHITE - 10020

IVORY - 10021

Tuxedo Trousers



BLACK SLIM FIT TROUSER

By JEAN YVES Available in BLACK To Order: 10167

DOUBLE PLEATED TROUSER

(Not Shown) By Neil Allyn Available in BLACK, WHITE, IVORY To Order: BLACK -BP01

WHITE - WP01 IVORY - IP01

FLAT FRONT TROUSER WITH SATIN STRIPE

By NEIL ALLYN Available in BLACK To Order: 3533P

Measurments

SHIRT MEASUREMENT GUIDE

COAT AND PANT MEASUREMENT GUIDE




NECK: Place tape around neck at the level where the shirt collar would button. With two fingers under the tape (index and middle fingers together) determine neck size. Take mental note of the measurement. Do not pull the tape too tight and be sure the customer is comfortable.



CHEST MEASUREMENT: Ask the gentlemen being measured to raise his arms outward to the side while you place the measuring tape under his arms, over the back shoulder blades, and over the broadest part of the chest. The gentlemen may then relax his arms while you hold the tape snug with two fingers under the tape.



HIP MEASUREMENT: Place tape around the broadest part of the customer's hip. Make sure the tape is snug and over the widest part of the backside. Refer to trouser chart on next page for maximum hip per waist.



SHIRT SLEEVE LENGTH: Starting the tape just below the back of the neck at the center of the spine, place the tape over the shoulder and then down the arm over the elbow to a point of approximately 1" past the wrist bone. Always measure longer rather than short, since the sleeve button and/or cuff link will prevent the sleeve from being too long. Remember, our shirts end on the odd length only.



OVERARM MEASUREMENT: Ask the gentlemen to keep his arms down at his side while you place the measuring tape exactly in the same place as the chest measurement you just took, but include the arms in this measurement.



OUTSEAM MEASURING: With the customer standing straight, looking forward and legs slightly apart, place the start of the tape at the side of the waist level with the navel. Straighten the tape down the outside of the leg until you reach the bottom of the outside ankle bone. This is the correct outseam measurement to record. If the customer is wearing a dress shoe, measure to the top of the heel and deduct 1 1/2".





waist measurement: Place the tape around the gentlemen's waist just below the navel. This is the height at which formal trousers are worn. Make sure tape is snug and ask customer if this is comfortable for him. Asking the customer what trouser size he wears may confirm the waist size for you (unless the customer usually wears the waist very low).



COAT SIZE CHART

INSTRUCTIONS: Measurement theory dictates that in determining coat size, one must fit and focus on the largest part of the body. The coat size matrix is three parts:

- · UPPER BODY is diagnosed with chest and overarm measurements
- · MID BODY is fitted with the waist measurement
- · LOWER BODY is ascertained through the hip measurement

Use the chart to assist in determining coat size. The chart is one aspect of the process. Keep in mind that product knowledge and trying on a coat truly aid in the finalization of a coat size.

	Coat	Weight (pounds)	Chest (inches)	Overarm (inches)	Waist (inches)	Hips (inches)
	34	125	32-34	39-41	27-28	32-34
	35	125-130	33-35	40-42	27-29	33-35
	36	135-140	34-36	41-43	27-30	34-36
	37	140-150	35-37	42-44	28-31	35-37
	38	150-160	36-38	43-45	29-32	36-38
	39	160-170	37-39	44-46	30-33	37-39
	40	170-175	38-40	45-47	31-34	38-40
	41	175-185	39-41	46-48	32-35	39-41
	42	185-190	40-42	47-49	33-36	40-42
	43	190-200	41-43	48-50	34-37	41-43
	44	200-215	42-44	49-51	35-38	42-44
	46	215-220	44-46	51-53	37-41	44-46
	48	220-240	46-48	53-55	39-43	46-48
	50	240-260	48-50	54-57	42-46	48-50
	52	260-275	50-52	56-59	44-48	50-52
	54	275-290	52-54	58-61	46-50	52-54
	56	290-300	54-56	60-63	48-52	54-56
	58	300-310	56-58	63-65	50-54	56-58
	60	310-320	58-60	64-67	53-57	58-60
	62	330	60-62	66-69	54-59	60-62
	64	340	62-64	68-71	57-61	62-64
I	66	350	64-66	69-73	58-63	64-66

BOY'S COAT SIZE CHART

	Coat	Weight	Height	Chest	Coat	Waist	Pant	Neck	Shirt
		(pounds)	(inches)	(inches)	Insleeve	(inches)	(outseam)	(inches)	Sleeve
L	70.00	Date of the second					NATIONAL OF THE PROPERTY OF		
	3	31-55	36-38	221/2	7½ - 8	18/20	20-22	10-101/2	191/2
	4	35-39	38-42	23	8 - 81/2	20-21	21-23	10-101/2	191/2
	6	45-52	43-47	25	91/2-101/2	22-23	23-26	11-11½	231/2
	8	53-63	48-51	261/2	11½-12	24-25	26-28	11-11½	231/2
	10	64-76	52-55	28	121/2-13	25-26	29-31	12-121/2	271/2
	12	77-89	53-57	291/4	131/2-14	26-27	32-35	12-121/2	271/2
	14	90-103	59-61	311/2	141/2-15	27-28	35-38	13-131/2	311/2
	16	104-115	62-64	33	151/2-16	28-29	38-40	13-131/2	31½
	18	115-125	65-68	341/2	16-161/2	28-30	40-42	13½-14	31½

Please Note: There is only one sleeve length per neck size for boys shirts. See above.

Boys pants will adjust for only two sizes in the following ranges: 18-19, 20-21, 22-23, 24-25, 26-27 & 28-29.

If the boy's measurements are smaller than those for tuxedo size 3, consider buying one of our Infant Tuxedos.

Boys shoes are available in whole sizes only.

COAT LENGTH CHART						
COAT LENGTH	HEIGHT	INSLEEVE	SHIRT SLEEVE	TROUSER OUTSEAM		
Short	5'7" or less	16	30-32	37-391/2		
Regular	5'8" - 5'10"	17	33-34	40-42		
Long	5'10"-6'1"	18	35-36	421/2-441/2		
X-Long	6'2"+	19	37-38	45 +		

		TROUSER CHART					
TROUSER SIZE	PLEATED MAX HIP	TRIM MAX HIP	SKINNY MAX HIP				
27-28-29	40	37	36				
30-31-32	42	39	38				
33-34-35	46	41	40				
36-37-38	48	44	43				
39-40-41	50	48	46				
42-43-44	53	51	-				
45-46-47	56	54	5				
48-49-50	58	56	<u>u</u>				
51-52-53	61	60	*				
54-55-56	64	62	2				
57-58-59	65 1/2	65	<u> </u>				

FULL BACK VEST SIZING CHART

VEST Size	Waist Range
S	27" to 32"
M	33" to 36"
L	37" to 41"
XL	42" to 46"
2X	47" to 50"
3X	51" to 56"
4X (open back)	57" to 65"
	S M L XL 2X 3X

BOY'S VEST SIZING CHART

Coat Size	Backless Vest Size
3 to 6	BS
8 to 12	ВМ
14 to 18	BL

NECK / SHIRT CHART

MEN'S NECK	SHIRT	MAX
13-131/2	XS	WAIST
14-141/2	S	40
15-151/2	M	44
16-161/2	L	48
17-171/2	XL	54
18-181/2	2X	58
19-20	3X	62
21-22	4X	66
23-24	5X	70
25-26	6X	72
BOY'S NECK	SHIRT	
10-101/2	BX	
11-111/2	BS	
12-121/2	BM	
13-131/2	BL	

TIPS ON MEASURING BOYS When measuring boys, make sure you have all the sizes recorded including height, weight, as these are as important as chest and waist. Also ask the age of the child. It often corresponds to the coat size. The Boys Coat Size Chart may help in approximating coat size. If the boy's waist is the only measurement that would require a larger tuxedo size than the rest of the measurements, consider Style #195 in a Husky Fit.



CLASSIC FIT

The Classic Fit covers a broad range of styles and fits a variety of body types. Tailored to offer superior levels of comfort while providing distinct styling. Typically paired with pleated pants but can be worn with flat front pants as well.

- Standard Lapel
- Fuller Chest
- Higher Button Stance
- Standard Length



SKINNY FIT

The most fitted look, a skinny fit is for the most fashion forward. A skinny fit will fit tight to your shoulders and be narrow through the torso. A skinny fit coat is paired with skinny flat front pants and should be measured for very little break.

- Slimmest Lapel
- Much Higher Armhole
- Very Narrow Sleeve
- Very Tapered Body
- · Shortest Length



MODERN FIT

Wanna Step it Up?
Know how a tuxedo or suit should fit and the details that define your sense of style.
You have many options when it comes to our Modern Fit collection. A modern fit will slightly taper to your body.
The modern fit coat can be paired with flat front or pleated pants.

- Narrow Lapel
- Slightly Tapered
- Slightly Shorter Length
- Narrow through body







WWW.TUXEDOAVENUE.COM

Tuxedo Avenue is an authorized dealer of these brands:



Jean Mues

KENNETH COLE









